





Arishima Takeo Memorial Museum

This location marks the origin of Niseko Town's unwavering spirit of mutual aid. Learn more about Niseko's history and enjoy the panoramic scenery from the cafe!



Michi-no-eki Niseko View Plaza

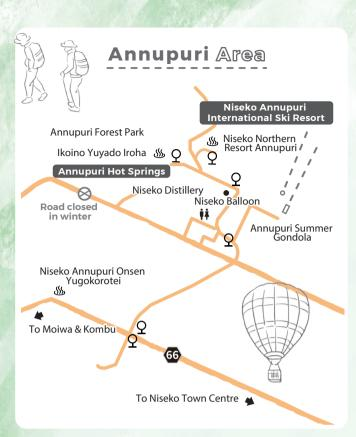
Grab some locally produced vegetables, alcohol and other specialty goods and enjoy a magnificent view of Mt. Yotei here!

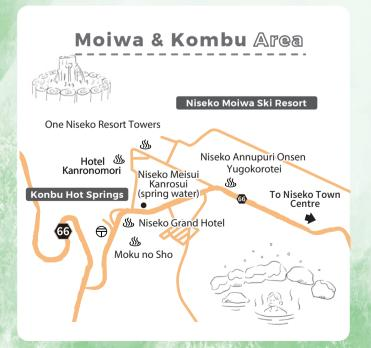


Niseko Ostrich Farm

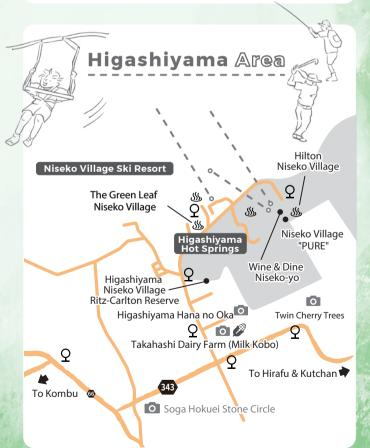
Get up close and personal with these cute ostriches and feed them their favourite treats! This is also a great spot to enjoy a panoramic view of Mt. Yotei and the Niseko Mountain Range.

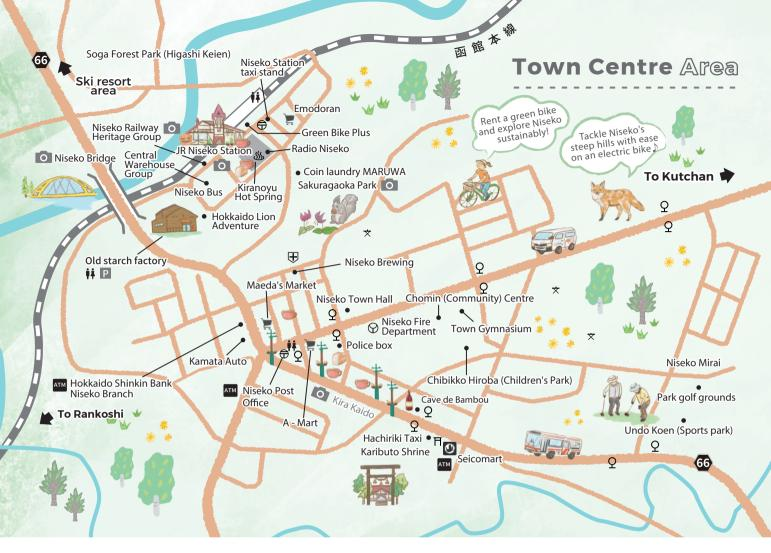






Niseko Ski Resorts Nitonupuri 1,080m Chisenupuri i Annupuri Mt. Moiwa 1,308m 1,134m 839m Niseko Moiwa Niseko Village Ski Resort Niseko Hanazono Ski Resort Niseko Annupuri International Ski Resort Niseko Tokyu Grand Hirafu





Nikotto Bus



Niseko Area Circuit Bus*



Door-to-door on-demand bus service

- Fare/ 200 yen per ride
- Operation hours/ 8:00-19:00
- Reservation contact / 0136-43-2200 (Business hours 9:00-12:00,13:00-17:00)

Get around town in winter on this circuit bus that connects Niseko Station, Niseko Village, Annupuri, Kombu Onsen and Moiwa Area!

- Enguiries/ Niseko Town Hall Planning & Environment Division (0136-44-2121)
- *Available from mid-December to February *Operation subject to change for each season, please check in advance.





Niseko Green Bike

Footpath Course Map









